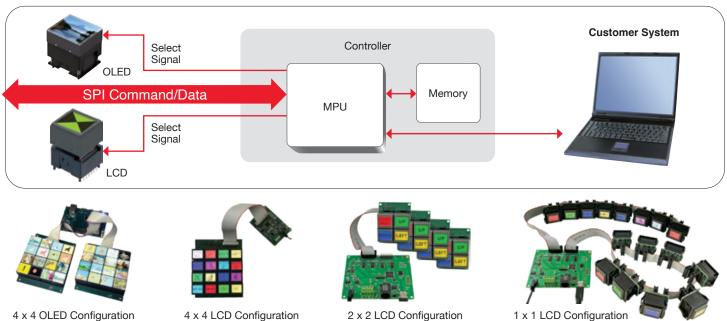




NKK provides comprehensive, full-service solutions, ranging from software design and assembly to ongoing application support. Our skilled engineers offer individualized support to meet each customer's unique specifications.

Typical Design Solution



Available Resources

- · System Design
- · Software Design and Programming
- · Circuit and Board Design
- · Assembly
- · Value Added Services
- · Ongoing Application Support



Applications











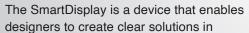


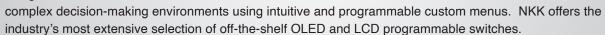
SMARTDISPLAY

SmartDisplay™ products combine a graphic OLED or LCD display with an electromechanical switch. Designed as a space-saving, dynamic, multi-function programmable device, SmartDisplay improves the user experience by simplifying the HMI design.

Features

- · Fully programmable, HMI solution
- · Integrates easily with embedded systems
- Capable of running full motion video
- · Tactile feel





As demand increases for greater functionality, space conservation and long-term ROI, the use of traditional switches may not be an optimal solution. OLED and LCD programmable devices streamline control panels, utilizing less space and rendering an unprecedented amount of flexibility.

It's not just smart - it's brilliant!



Product Overview



Frameless OLED Pushbutton

Frameless OLED Pushbutton

Part Number	ISF15ACP4
Outer Dimensions	23.13 x 20.59 x 23.0mm
Description	SPST • Momentary ON • Gold Contacts • Straight PC Terminals
Display	Color OLED Display Module • 65,536 Colors • 50,000 Hours @ 40%
Pixel Format H x V	96RGB x 64 • 0.222 x 0.293mm
Viewing Area H x V	Display: 21.28 x 18.74mm (0.838" x 0.738")
Switch Specifications	100mA @ 12V DC; 200 milliohms maximum @ 20mV 10mA
Switch Life	1,000,000 Operations
Temperature Ranges	Operating: -20° ~ +70°C (-4° ~ +158°F) Storage: -30° ~ +80°C (-22° ~ +176°F)
Total Travel	1.8mm (0.071")
Features	Low Energy Consumption • Borderless Design 180° Viewing Angle • Tactile Touch • Vibrant Colors Tiling multiple Frameless Pushbuttons creates seamless display
Design & Support Tools	IS-ENG-KIT-7-FF/FS Engineering Development Kit Socket AT9704-085L





OLED Pushbutton

Part Number	ISC15ANP4
Outer Dimensions	23.13 x 20.59 x 23.0mm
Description	SPST • Momentary ON • Gold Contacts • Straight PC Terminals
Display	Color OLED Display Module • 65,536 Colors 30,000 / 60,000 Hours @ 40%
Pixel Format H x V	64RGB x 48 • 0.210 x 0.200mm
Viewing Area H x V	Display: 15.5 x 11.6mm (0.610" x 0.457")
Switch Specifications	100mA @ 12V DC; 200 milliohms maximum @ 20mV 10mA
Switch Life	3,000,000 Operations
Temperature Ranges	Operating: -20° ~ +70°C (-4° ~ +158°F) Storage: -30° ~ +80°C (-22° ~ +176°F)
Total Travel	4.5mm (0.177")
Features	Low Energy Consumption • 180° Viewing Angle • Vibrant Colors
Design & Support Tools	IS-ENG-KIT-7-FS/DS Engineering Development Kits Socket AT9704-085L



OLED Display

Part Number	ISC01P
Outer Dimensions	17.8 x 17.2 x 9.9mm
Description	Straight PC Terminals
Display	Color OLED Display Module • 65,536 Colors 30,000 / 60,000 Hours @ 40%
Pixel Format H x V	52RGB x 36 • 0.210 x 0.220mm
Viewing Area H x V	Display: 12.9 x 9.9mm (0.508" x 0.390")
Temperature Ranges	Operating: -20° ~ +70°C (-4° ~ +158°F) Storage: -30° ~ +80°C (-22° ~ +176°F)
Features	Low Energy Consumption • 180° Viewing Angle • Vibrant Colors
Design & Support Tools	IS-ENG-KIT-7-DS Engineering Development Kit Socket AT9704-085M



OLED Display

OLED Rocker

Part Number	IS18WWC1W
Outer Dimensions	37.9 x 50.7 x 20.2mm
Description	SP3T • Rocker (ON) (ON) (ON) • Pushbutton Normally OFF
Display	Monochrome OLED • White / Black • 52,000 Hours @ 30%
Pixel Format H x V	96 x 64 • 0.200 x 0.207mm
Viewing Area H x V	Display: 19.16 x 13.22mm (0.754" x 0.520")
Switch Specifications	3VA maximum @ 24V DC maximum; 200 milliohms maximum
Switch Life	1,000,000 Operations
Ingress Protection	IP64
Temperature Ranges	Operating: -20° ~ +70°C (-4°F ~ +158°F) Storage: -25° ~ +80°C (-13° ~ +176°F)
Total Travel	1.3 \pm 0.5mm (0.051" \pm 0.020") at Center of Cap 1.8 \pm 0.6mm (0.071" \pm 0.024") at Top & Bottom
Features	Short 14.6mm (0.575") Behind Panel • Low Profile • 180° Viewing Angle Three-Switch Functionality: Scroll, Select and Menu Exceptional Contrast
Design & Support Tools	IS-ENG-KIT-8-R Engineering Development Kit AT715 Connector Cable 500.0mm (19.685"), 2 12SUR-32S Connectors



Product Overview



LCD 64 x 32 Pushbutton

LOD OF A OL I delibation	
Part Number	IS15EBFP4RGB-09YN
Outer Dimensions	23.13 x 20.59 x 23.0mm
Description	SPST • Momentary ON • Gold Contacts • Straight PC Terminals
Display	LCD with RGB Backlight
Pixel Format H x V	64 x 32 • 0.259 x 0.365mm
Viewing Area H x V	17.0 x 13.0mm (0.669" x 0.512")
Switch Specifications	100mA @ 12V DC; 200 milliohms maximum @ 20mV 10mA
Switch Life	1,000,000 Operations
Temperature Ranges	Operating: -15° ~ +50°C (+5° ~ +122°F) Storage: -20° ~ +60°C (-4° ~ +140°F)
Total Travel	1.8mm (0.071")
Features	One Supply Voltage • Sunlight Readable Display Low Energy Consumption • Controllable in Three Software Commands Tactile Touch • Hybrid of Standard Size, Utilizes Compact Footprint
Design & Support Tools	IS-ENG-KIT-6-CH/DH/SH Engineering Development Kits Socket AT9704-065F



LCD 64 x 32 Pushbutton Long Travel

LCD 64 x 32 Pushbutton · Long Travel

Part Number	IS15EBFP4RGB
Outer Dimensions	23.13 x 20.59 x 23.0mm
Description	SPST • Momentary ON • Gold Contacts • Straight PC Terminals
Display	LCD with RGB Backlight
Pixel Format H x V	64 x 32 • 0.259 x 0.365mm
Viewing Area H x V	17.0 x 13.0mm (0.669" x 0.512")
Switch Specifications	100mA @ 12V DC; 200 milliohms maximum @ 20mV 10mA
Switch Life	3,000,000 Operations
Temperature Ranges	Operating: -15° ~ +50°C (+5° ~ +122°F) Storage: -20° ~ +60°C (-4° ~ +140°F)
Total Travel	4.5mm (0.177")
Features	One Supply Voltage • Sunlight Readable Display Low Energy Consumption • Controllable in Three Software Commands
Design & Support Tools	IS-ENG-KIT-6-SH Engineering Development Kit Socket AT9704-085K



Compact LCD 64 x 32 Pushbutton

Part Number	IS15ESBFP4RGB
Outer Dimensions	19.0 x 18.0 x 23.0mm
Description	SPST · Momentary ON · Gold Contacts · Straight PC Terminals
Display	LCD with RGB Backlight
Pixel Format H x V	64 x 32 • 0.220 x 0.305mm
Viewing Area H x V	14.5 x 11.8mm (0.571" x 0.465")
Switch Specifications	100mA @ 12V DC; 200 milliohms maximum @ 20mV 10mA
Switch Life	1,000,000 Operations
Temperature Ranges	Operating: -15° ~ +50°C (+5° ~ +122°F) Storage: -20° ~ +60°C (-4° ~ +140°F)
Total Travel	1.8mm (0.071")
Features	One Supply Voltage • Sunlight Readable Display Low Energy Consumption • Controllable in Three Software Commands Tactile Touch • Utilizes Same Footprint as LCD 64 x 32 Pushbutton with Standard Travel
Design & Support Tools	IS-ENG-KIT-6-CH Engineering Development Kit Socket AT9704-065F



Compact LCD 64 x 32 Pushbutton

LCD 64 x 32 Display

Part Number	IS01EBFRGB
Outer Dimensions	17.8 x 17.2 x 9.9mm
Description	Straight PC Terminals
Display	LCD with RGB Backlight
Pixel Format H x V	64 x 32 • 0.220 x 0.305mm
Viewing Area H x V	14.4 x 11.8mm (0.567" x 0.465")
Temperature Ranges	Operating: -15° ~ +50°C (+5° ~ +122°F) Storage: -20° ~ +60°C (-4° ~ +140°F)
Features	One Supply Voltage • Sunlight Readable Display Low Energy Consumption • Controllable in Three Software Commands
Design & Support Tools	IS-ENG-KIT-6-DH Engineering Development Kit



LCD 64 x 32 Display

Product Overview



LCD 36 x 24 Pushbutton

LCD 36 x 24 Pushbuttons

Part Numbers	IS15BBFP4RGB for RGB; IS15BAFP4CF for Red / Green Bicolor
Outer Dimensions	23.13 x 20.59 x 23.0mm
Description	SPST • Momentary ON • Gold Contacts • Straight PC Terminals
Display	LCD with RGB or Red / Green Backlight
Pixel Format H x V	36 x 24 • 0.460 x 0.515mm
Viewing Area H x V	17.0 x 13.0mm (0.669" x 0.512")
Switch Specifications	100mA @ 12V DC; 200 milliohms maximum @ 20mV 10mA
Switch Life	1,000,000 Operations
Temperature Ranges	Operating: -20° ~ +60°C (-4° ~ +140°F) Storage: -30° ~ +70°C (-22° ~ +158°F)
Total Travel	1.8mm (0.071")
Features	Daisy Chain Capability • Sunlight Readable Display User Controlled Backlight • Low Energy Consumption • Tactile Touch
Design & Support Tools	IS-ENG-KIT-5-SC/BC Engineering Development Kits Socket AT9704-065E



Compact LCD 36 x 24 Pushbutton

Compact LCD 36 x 24 Pushbuttons

Part Numbers	IS15BSBFP4RGB for RGB; IS15BSAFP4CF for Red / Green Bicolor
Outer Dimensions	19.0 x 18.0 x 23.0mm
Description	SPST • Momentary ON • Gold Contacts • Straight PC Terminals
Display	LCD with RGB or Red / Green
Pixel Format H x V	36 x 24 • 0.391 x 0.465mm
Viewing Area H x V	14.5 x 11.8mm (0.571" x 0.465")
Switch Specifications	100mA @ 12V DC; 200 milliohms maximum @ 20mV 10mA
Switch Life	1,000,000 Operations
Temperature Ranges	Operating: -20° ~ +60°C (-4° ~ +140°F) Storage: -30° ~ +70°C (-22° ~ +158°F)
Total Travel	1.8mm (0.071")
Features	Daisy Chain Capability • Sunlight Readable Display User Controlled Backlight • Low Energy Consumption • Tactile Touch
Design & Support Tools	IS-ENG-KIT-5-SC/BC Engineering Development Kits Socket AT9704-065F



LCD 36 x 24 Display

LCD 36 x 24 Display

Part Numbers	IS01BBFRGB for RGB
Outer Dimensions	17.8 x 17.2 x 9.9mm
Description	Straight PC Terminals
Display	LCD with RGB Backlight
Pixel Format H x V	36 x 24 • 0.391 x 0.465mm
Viewing Area H x V	14.4 x 11.8mm (0.567" x 0.465")
Temperature Ranges	Operating: -20° ~ +60°C (-4° ~ +140°F) Storage: -30° ~ +70°C (-22° ~ +158°F)
Features	Daisy Chain Capability • Sunlight Readable Display User Controlled Backlight • Low Energy Consumption
Design & Support Tools	IS-ENG-KIT-5-DC Engineering Development Kit





IS0108 Single Switch Solution

The Single Switch Solution is one of the smallest panel mount display and controller solutions on the market.

- Incorporates SmartDisplay with a microprocessor and I/O for real-world control functions.
- · Each control program customized with user protocol by NKK.



Engineering Development Kits

Engineering Development Kits empower engineers to learn, evaluate and rapidly prototype SmartDisplay products.

- · Preprogrammed for basic operation, stand-alone or real-time
- · Communication via USB
- 7 pin I/O auxiliary port to interface with external devices
- · Onboard memory for saving images and other data
- Engineering Kits Communicator Free communication software download: https://www.nkkswitches.com/download-software
- Engineering Kits Source Code C firmware Source Code download: https://www.nkkswitches.com/download-software
- Engineering Kits Schematics Schematics are provided in each Engineering Kit User Manual: http://www.nkkswitches.com/SmartDisplay
- Support documents for SmartDisplay products, including Application Notes: http://www.nkkswitches.com/SmartDisplay-resources



Controllers & Accessories

Subsystems

Numerous controllers and subsystems are available for the SmartDisplay product line. Contact NKK Switches for the expertise and skills that will assist in bringing your design to life.

SmartDisplay Tools

Power supplies, serial communications cables, controllers, connectors, charge pumps, ribbon cables and adaptors are available from NKK.

Sockets

NKK offers a variety of sockets compatible with the SmartDisplay LCD and OLED products that permit switches to be plugged in after automated processing, and enable easy field replacement.

Splashproof Overlay

Provides protection to SmartDisplay applications requiring safety against environmental elements such as dust and projected water. IP65 rated with appropriate installation and supporting bezel. Assorted sizes available.

Contact NKK for Product Demonstration 1.877.2.BUY.NKK or customerservice@nkkswitches.com



